1. Scope

The present specifications shall apply to Sanken silicon diode, RU2C

2. Outline

Туре	Silicon rectifier diod	Silicon rectifier diode (mesa type)				
Structure	Resin molded	Flammability : UL94V-0(Equivalent)				
Applications	Pulse rectification, e	tc.				

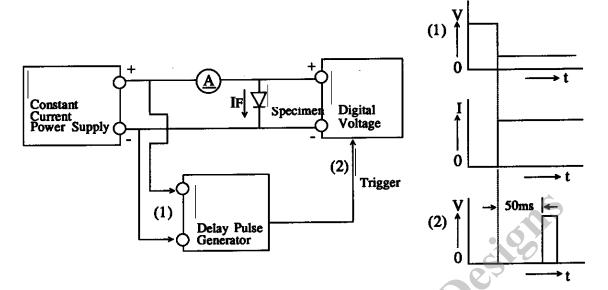
3. Absolute maximum ratings

No.	Item	Symbol	Unit	Rating	Conditions
1	Transient Peak Reverse Voltage	V_{RSM}	V	1000	\$
2	Peak Reverse Voltage	V_{RM}	V	1000	
3	Average Forward Current	$I_{F(AV)}$	A	0.8	Refer to 6for Derating
4	Peak Surge Forward Current	I_{FSM}	A	20	10msec. 10ms.Half sinewave, one shot
5	Junction Temperature	T_{j}	°C	-40~+150	
6	Storage Temperature	T_{stg}	°C	-40~+150	

4. Electrical characteristics

No.	Item	Symbol	Unit	Value	Conditions
1	Forward Voltage Drop	V_{F}	V	1.50 max.	I _F =1.0A
2	Reverse Leakage Current	I_R	μΑ	10 max.	$V_R = V_{RM}$
3	Reverse Leakage Current Under High Temperature	$H \cdot I_R$	μА	300 max.	$V_R = V_{RM}$, Ta=100°C
4 Reverse Recovery Time	t _{rr} 1	ns	400 max.	$I_F = I_{RP} = 10 \text{mA},$ 90% Recovery point	
	Reverse Recovery Time	t _{rr} 2	ns	180 max.	I _F =10mA,I _{RP} =20mA, 75% Recovery point
5	Thermal Resistance	$R_{\text{th(j-l)}}$	°C /W	15 max.	Between Junction and Lead

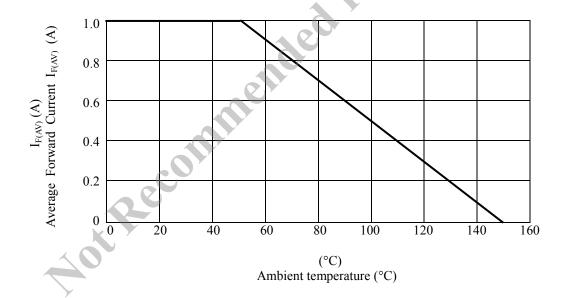
$5.V_F$ test and test circuit



6. Derating

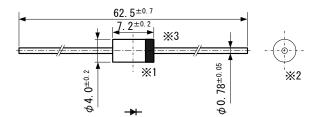
Derating to the ambient temperature.

Power loss generated by voltage is not taken into consideration.



7. Package information

7-1 Package type, physical dimensions and material



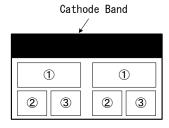
Dimensions in mm

- *1 The allowance position of Body against the center of whole lead wire is 0.5mm(max.)
- *2 The centric allowance of lead wire against center of physical body is 0.3mm(max.)
- *3 The burr may exit up to 2mm from the body of lea

7-2 Appearance

The body shall be clean and shall not bear any stain, rust or flaw. The color of the case will be black.

7-3 Marking



- ① Type number RU2C as abbreviated of RU2C.
- Lot number 1
 First digit: Last digit of Year
 Second digit: Month
 From 1 to 9 for Jan. to Sep.
 O for Oct., N for Nov., and D for Dec.
- ③ Lot number 2 (ten days)

Ten days (• : First ten days, • : Second ten days, . . . : Third ten days)

*The color of marking must be red

The marking on the case of a part, which is printed in two positions, should be legible in either of the two at least.